




Linear LED Fixture Spec Sheet



Custom built and tailor made to your specs. Our **LEDBARIIO3** is a slim and compact low-voltage linear LED fixture suitable for a wide variety of recessed linear lighting applications. Its slim and compact low-profile design makes it an excellent solution for under cabinet lighting, cove lighting, and any under counter lighting solutions.

It is conveniently available in a wide range of color options, and can be built to any custom size up to 96" as one continous runs. Longer runs can be acheived through linkable or custom configurations.

- Tailor Made to Your Specs!
- Plaster Bead for Smooth Seamless Recession.
- Standard >90 CRI, CRI>95 available!
- Trimless Design and Ultra Compact Dotless Design.
- Easily Install using provided mounting clips.
- Dimmable (Pair with Dimmable Driver).
- Made in the USA Quick Ship!
- UL-Listed.

Typical Lumen Table						
Product Size	SO	НО				
2ft	400 LM / 6W	400 LM / 12W				
4ft	800 LM / 12W 800 LM / 24W					
6ft 1,200 LM / 18W 1,200 LM / 36W						
8ft 1,600 LM / 24W 1,600 LM / 48W						
*Based on standard sizes with 4000K Color Temperature						

Specifications	*[XX] denotes color temperature
Part#	LEDBARIIO3-XX-YY
Sizes	2ft, 4ft, 6ft, 8ft, Custom
Input Voltage	12VDC or 24 VDC
Light Output	SO: 200Lumens/ft HO: 400Lumens/ft
Efficiency	80 Lumens/Watt, 76 Lumens/Watt
Color Rendering	>90 CRI, >95 CRI
Environment	Dry or Damp Locations
Warranty	5-Year
Lifetime	70,000+Hours
Listings	UL-Listed
Dimming	0-10V Dimmable, Phase/TRIAC
Light Distribution	Down Light





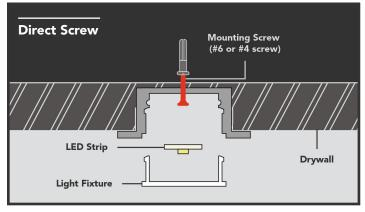


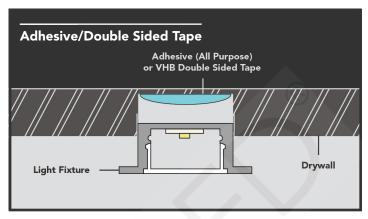


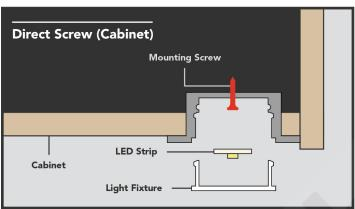


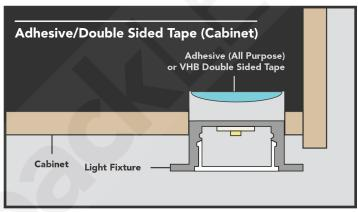















Direct Screw

*Make sure to counter-sink screws so that the LED strip has a flat surface to stick onto throughout. We recommend using #6 or #4 screws.

Small Channel Low Voltage Continuous/Long Run

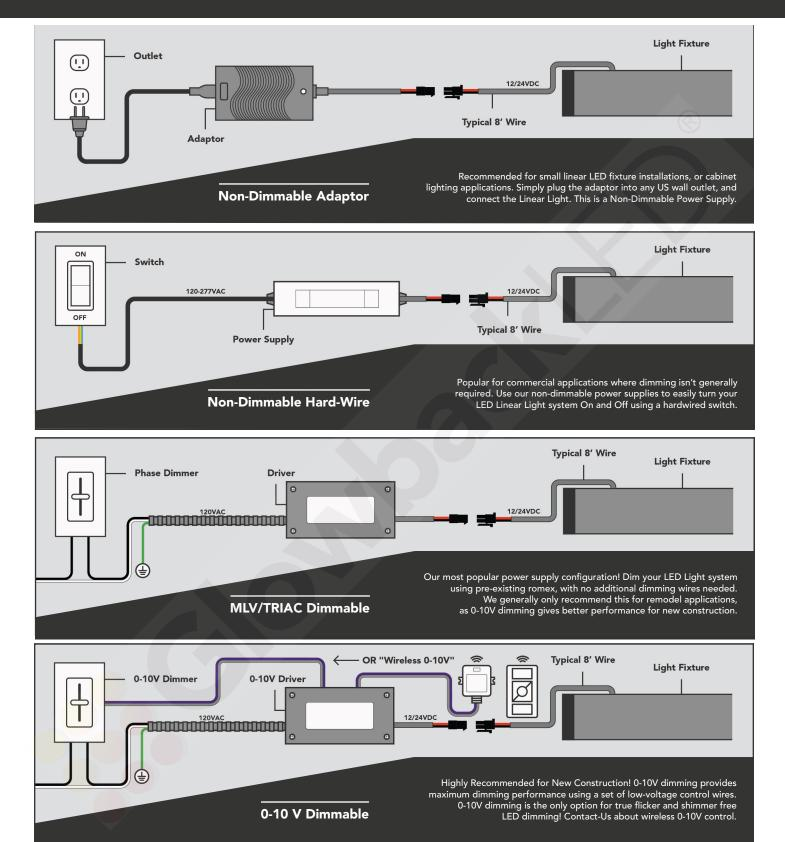
*For smaller LED channels we will send you the LED strip and channel separately. First you install the aluminum channel, the endcap is already affixed to the LED strip and should be installed with the aluminum channel leaving the LED strip hanging down from either end. The continuous run will have a power feed at each end and the LED strips will meet in the middle. Simply peel the double sided tape from the LED strip and install inside of the channel. The Lens/Diffuser is installed last.









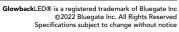


All of our LED Panels require a remote power supply and/or controller to operate. Seamlessly integrate our LED Panel systems with any type of home or building automation system. Unless otherwise specified, all LED Panel systems, including power supplies and controllers are shipped to you pre-configured, to facilitate installation. Power-Supplies will come "rigged" with connectors to match the connectors coming off the LED panels. When ordering, simply give us some details about the level of control that you want, and our team will design a turn-key control system fit to meet your needs.





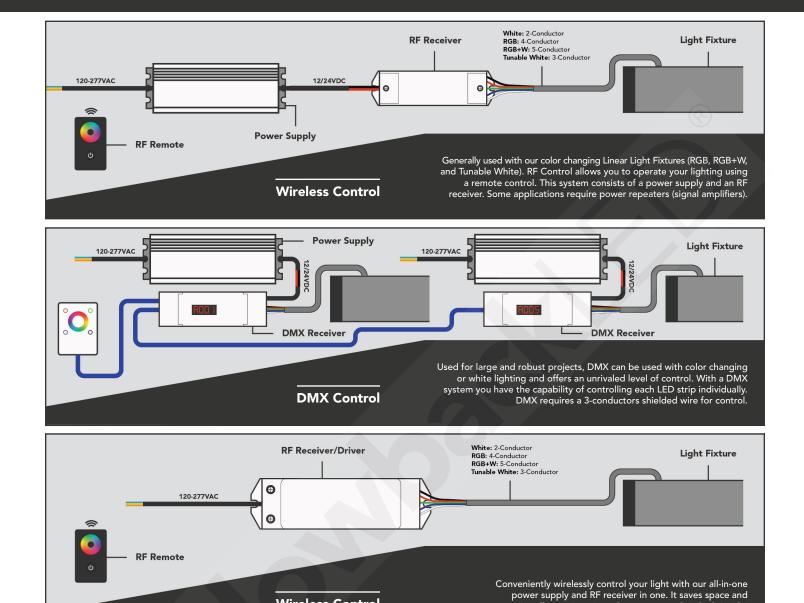


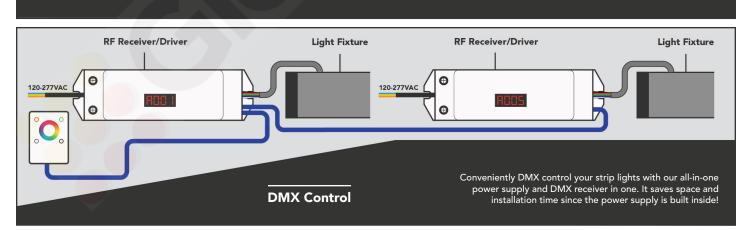













All of our LED Panels require a remote power supply and/or controller to operate. Seamlessly integrate our LED Panel systems with any type of home or building automation system. Unless otherwise specified, all LED Panel systems, including power supplies and controllers are shipped to you pre-configured, to facilitate installation. Power-Supplies will come "rigged" with connectors to match the connectors coming off the LED panels. When ordering, simply give us some details about the level of control that you want, and our team will design a turn-key control system fit to meet your needs.

Bluegate Inc. GlowbackLED® 1173 NW 159th Drive Miami Gardens, FL 33169 1-800-679-4902 • info@bluegateinc.com





Wireless Control

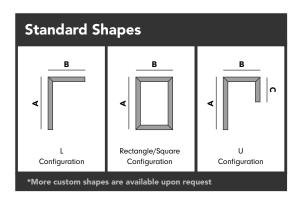


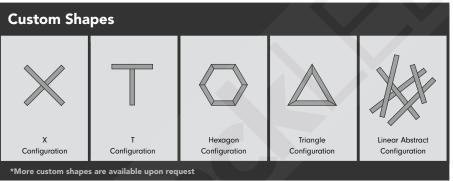
installation time since the power supply is built inside!





Prefix	Master Produc	t Code Builder
Output 200 Lumens/ft II 400 Lumens/ft II 400 Lumens/ft II 5ize 2ft 24 4ft 46 6ft 68 8ft 90 Custom enter in inches Continous CR Custom Shape CS Color 2300K AW 2700K IW 3000K WW 4000K NW 6000K BW Custom enter CCT value RGB+6000K RGBW RGB+2700K RGBWW Tunable White CCT CRI 80+ leave blank 90+ 90 95+ 95 Mount Type Direct Screw A Adhesive D Double Sided Tape E Voltage 12VDC leave blank 24VDC 24 Dimming/Control 0-10V leave blank Phase/TRIAC TRIAC DMX DMX Emergency None leave blank EM Back Up EM* 4ft min for EM Run Type Single leave blank C/R (Strip and Profile Separate NA leave blank Shapes NA leave blank Standard Shape S/S	Prefix	LEDBAR
200 Lumens/ft II 400 Lumens/ft II Size 2ft 24 4ft 46 6ft 68 8ft 90 Custom enter in inches Continous CR Custom Shape CS Color 2300K AW 2700K IW 3000K WW 4000K NW 6000K BW Custom enter CCT value RGB+6000K RGBW RGB+2700K RGBW Tunable White CCT CRI 80+ leave blank 90+ 90 95+ 95 Mount Type Direct Screw A Adhesive D Double Sided Tape- Voltage 12VDC leave blank Phase/TRIAC TRIAC DMX DMX Emergency None leave blank EM Back Up EM* 4ft min for EM Run Type Single leave blank C/R (Strip and Profile Separate NA leave blank Shapes NA leave blank Standard Shape S/S	Profile	IIO3
400 Lumens/ft Size 2ft 2ft 4ft 46 6ft 68 8ft 90 Custom enter in inches Continous CR Custom Shape CS Color 2300K AW 2700K IW 3000K 4000K 6000K BW Custom enter CCT value RGB+6000K RGBW RGB+2700K Tunable White CCT CRI 80+ 1eave blank 90+ 90 95+ 95 Mount Type Direct Screw A Adhesive D Double Sided Tape- Voltage 12VDC 1eave blank Phase/TRIAC DMX DMX Emergency None leave blank EM Back Up RM* 4ft min for EM Run Type Single Ieave blank SPS NA Ieave blank SPS PS NA Ieave blank SPS PS Ieave blank SPS Ieave blank Shapes NA Ieave blank Shapes NA Ieave blank Shapes NA Ieave blank Shapes NA Ieave blank Standard Shape S/S	Output	
Size 24 2ft 46 4ft 46 6ft 68 8ft 90 Custom enter in inches Continous CR Custom enter in inches Color CS 2300K AW 2700K IW 3000K WW 4000K NW 6000K BW Custom enter CCT value RGB+6000K RGBW RGB+2700K RGBWW Tunable White CCT CRI 80+ leave blank 90+ 90 95+ 95- Mount Type Direct Screw A Adhesive D D Double Sided Tape- E Voltage 12VDC leave blank 24VDC 24 Dimming/Control 0-10V leave blank EM Back Up EM* 4ft min for EM Run Type Single leave bl	200 Lumens/ft	II
2ft 24 4ft 46 6ft 68 8ft 90 Custom enter in inches Continous CR Custom Shape CS Color 2300K 2300K AW 2700K IW 3000K WW 4000K NW 6000K BW Custom enter CCT value RGB+6000K RGBW RGB+2700K RGBWW Tunable White CCT CRI 80+ leave blank 90+ 90 95+ 95+ 95 Mount Type Direct Screw A Adhesive D Double Sided Tape- E Voltage 12VDC leave blank 24VDC 24 Dimming/Control 0-10V leave blank EM Back Up EM* 4ft min for EM Run Type Single leave blank Shapes	400 Lumens/ft	II
4ft	Size	
6ft 68 8ft 90 Custom enter in inches Continous CR Custom Shape CS Color 2300K AW 2700K IW 3000K WW 4000K NW 6000K BW Custom enter CCT value RGB+6000K RGBW RGB+2700K RGBWW Tunable White CCT CRI 80+ leave blank 90+ 90 95+ 95 Mount Type Direct Screw A Adhesive D Double Sided Tape- Voltage 12VDC leave blank 24VDC 24 Dimming/Control 0-10V leave blank Phase/TRIAC TRIAC DMX DMX Emergency None leave blank EM Back Up EM* 4ft min for EM Run Type Single leave blank C/R (Strip and Profile Separate NA leave blank Shapes NA leave blank Standard Shape S/S	2ft	24
Sft 90 Custom enter in inches Continous CR Custom Shape CS Color 2300K AW 2700K IW 3000K WW 4000K NW 6000K BW Custom enter CCT value RGB+6000K RGBW RGB+2700K RGBW Tunable White CCT CRI 80+ leave blank 90+ 90 95+ 95 Mount Type Direct Screw A Adhesive D Double Sided Tape- Voltage 12VDC leave blank 24VDC 24 Dimming/Control 0-10V leave blank Phase/TRIAC TRIAC DMX DMX Emergency None leave blank EM Back Up EM* 4ft min for EM Run Type Single leave blank C/R (Strip and Profile Separate NA leave blank Shapes NA leave blank Standard Shape S/S	4ft	46
Custom CR Custom Shape CS Color 2300K AW 2700K IW 3000K WW 4000K NW 6000K BW Custom enter CCT value RGB+6000K RGBW RGB+2700K RGBW Tunable White CCT CRI 80+ leave blank 90+ 90 95+ 95 Mount Type Direct Screw A Adhesive D Double Sided Tape- Voltage 12VDC leave blank 24VDC 24 Dimming/Control 0-10V leave blank Phase/TRIAC TRIAC DMX DMX Emergency None leave blank EM Back Up EM* 4ft min for EM Run Type Single leave blank C/R (Strip and Profile Separate NA leave blank Standard Shape S/S	6ft	68
Continous CR Custom Shape CS Color 2300K AW 2700K IW 3000K WW 4000K NW 6000K BW Custom enter CCT value RGB+6000K RGBW RGB+2700K RGBW RGB+2700K RGBW Tunable White CCT CRI 80+ 90+ 90 95+ 95 Mount Type Direct Screw A Adhesive D Double Sided Tape- Voltage 12VDC leave blank 24VDC 24 Dimming/Control 0-10V leave blank Phase/TRIAC DMX DMX Emergency None leave blank EM Back Up EM* 4ft min for EM Run Type Single C/R (Strip and Profile Separate NA leave blank Shapes NA leave blank Standard Shape S/S	8ft	90
Custom Shape CS Color 2300K AW 2700K IW 3000K WW 4000K NW 6000K BW Custom enter CCT value RGB+6000K RGBW RGB+2700K RGBWW Tunable White CCT CRI 80+ 90+ 90 95+ 95 Mount Type Direct Screw A Adhesive D Double Sided Tape- Voltage 12VDC leave blank 24VDC 24 Dimming/Control 0-10V leave blank Phase/TRIAC DMX DMX Emergency None leave blank EM Back Up Run Type Single C/R (Strip and Profile Separate NA leave blank Shapes NA leave blank Standard Shape S/S	Custom	enter in inches
Color 2300K AW 2700K IW 3000K WW 4000K NW 6000K BW Custom enter CCT value RGB+6000K RGBW RGB+2700K RGBWW Tunable White CCT CRI 80+ leave blank 90+ 90 95+ 95 Mount Type Direct Screw A Adhesive D Double Sided Tape- Voltage 12VDC leave blank 24VDC 24 Dimming/Control 0-10V leave blank Phase/TRIAC TRIAC DMX DMX Emergency None leave blank EM Back Up EM* 4ft min for EM Run Type Single leave blank C/R (Strip and Profile Separate NA leave blank Shapes NA leave blank Standard Shape S/S	Continous	CR
2300K AW 2700K IW 3000K WW 4000K NW 6000K BW Custom enter CCT value RGB+6000K RGBW RGB+2700K RGBWW Tunable White CCT CRI 80+ leave blank 90+ 90 95+ 95 Mount Type Direct Screw A Adhesive D Double Sided Tape- Voltage 12VDC leave blank 24VDC 24 Dimming/Control 0-10V leave blank Phase/TRIAC TRIAC DMX DMX Emergency None leave blank EM Back Up EM* 4ft min for EM Run Type Single leave blank C/R (Strip and Profile Separate NA leave blank Shapes NA leave blank Standard Shape S/S	Custom Shape	CS
2700K IW 3000K WW 4000K NW 6000K BW Custom enter CCT value RGB+6000K RGBW RGB+2700K RGBW Tunable White CCT CRI 80+ leave blank 90+ 90 95+ 95 Mount Type Direct Screw A Adhesive D Double Sided Tape- Voltage 12VDC leave blank 24VDC 24 Dimming/Control 0-10V leave blank Phase/TRIAC TRIAC DMX DMX Emergency None leave blank EM Back Up EM* 4ft min for EM Run Type Single leave blank C/R (Strip and Profile Separate NA leave blank Shapes NA leave blank Standard Shape S/S	Color	
3000K WW 4000K NW 6000K BW Custom enter CCT value RGB+6000K RGBW RGB+2700K RGBWW Tunable White CCT CRI 80+ leave blank 90+ 90 95+ 95 Mount Type Direct Screw A Adhesive D Double Sided Tape- Voltage 12VDC leave blank 24VDC 24 Dimming/Control 0-10V leave blank Phase/TRIAC TRIAC DMX DMX Emergency None leave blank EM Back Up EM* 4ft min for EM Run Type Single leave blank C/R (Strip and Profile Separate NA leave blank Shapes NA leave blank Standard Shape S/S	2300K	AW
4000K NW 6000K BW Custom enter CCT value RGB+6000K RGBW RGB+2700K RGBWW Tunable White CCT CRI 80+ leave blank 90+ 90 95+ 95 Mount Type Direct Screw A Adhesive D Double Sided Tape- Voltage 12VDC leave blank 24VDC 24 Dimming/Control 0-10V leave blank Phase/TRIAC TRIAC DMX DMX Emergency None leave blank EM Back Up EM* 4ft min for EM Run Type Single leave blank C/R (Strip and Profile Separate NA leave blank Shapes NA leave blank Standard Shape S/S	2700K	IW
GOOOK Custom enter CCT value RGB+6000K RGBW RGB+2700K RGBWW Tunable White CCT CRI 80+ 90+ 90 95+ 95 Mount Type Direct Screw A Adhesive D Double Sided Tapet Voltage 12VDC 1eave blank 24VDC 24 Dimming/Control 0-10V Phase/TRIAC DMX DMX Emergency None leave blank EM Back Up Run Type Single C/R (Strip and Profile Separate NA leave blank Standard Shape S/S	3000K	ww
Custom enter CCT value RGB+6000K RGBW RGB+2700K RGBWW Tunable White CCT CRI 80+ leave blank 90+ 90 95+ 95 Mount Type Direct Screw A Adhesive D Double Sided Tapet Voltage 12VDC leave blank 24VDC 24 Dimming/Control 0-10V leave blank Phase/TRIAC TRIAC DMX DMX Emergency None leave blank EM Back Up EM* 4ft min for EM Run Type Single leave blank C/R (Strip and Profile Separate NA leave blank Standard Shape S/S	4000K	NW
RGB+6000K RGBW RGB+2700K RGBWW Tunable White CCT CRI 80+ leave blank 90+ 90 95+ 95 Mount Type Direct Screw A Adhesive D Double Sided Tape- Voltage 12VDC leave blank 24VDC 24 Dimming/Control 0-10V leave blank Phase/TRIAC TRIAC DMX DMX Emergency None leave blank EM Back Up EM* 4ft min for EM Run Type Single leave blank C/R (Strip and Profile Separate NA leave blank Shapes NA leave blank Standard Shape S/S	6000K	BW
RGB+2700K Tunable White CCT CRI 80+	Custom	enter CCT value
Tunable White CCT CRI 80+ leave blank 90+ 90 95+ 95 Mount Type Direct Screw A Adhesive D Double Sided Tape- Voltage 12VDC leave blank 24VDC 24 Dimming/Control 0-10V leave blank Phase/TRIAC TRIAC DMX DMX Emergency None leave blank EM Back Up EM* 4ft min for EM Run Type Single leave blank C/R (Strip and Profile Separate NA leave blank Shapes NA leave blank Standard Shape S/S	RGB+6000K	RGBW
CRI 80+ leave blank 90+ 90 95+ 95 Mount Type Direct Screw A Adhesive D Double Sided Tape- Voltage 12VDC leave blank 24VDC 24 Dimming/Control 0-10V leave blank Phase/TRIAC TRIAC TRIAC DMX DMX DMX Emergency None leave blank EM Back Up EM* 4ft min for EM Run Type Single leave blank C/R (Strip and Profile Separate SPS PS NA leave blank Standard Shape S/S	RGB+2700K	RGBWW
80+	Tunable White	ССТ
90+ 90 95+ 95 Mount Type Direct Screw A Adhesive D Double Sided Tape- Voltage 12VDC leave blank 24VDC 24 Dimming/Control 0-10V leave blank Phase/TRIAC TRIAC DMX DMX Emergency None leave blank EM Back Up EM* 4ft min for EM Run Type Single leave blank C/R (Strip and Profile Separate NA leave blank Shapes NA leave blank Standard Shape S/S	CRI	
95+ 95 Mount Type Direct Screw A Adhesive D Double Sided Tape- Voltage 12VDC leave blank 24VDC 24 Dimming/Control 0-10V leave blank Phase/TRIAC TRIAC DMX DMX Emergency None leave blank EM Back Up EM* 4ft min for EM Run Type Single leave blank C/R (Strip and Profile Separate NA leave blank Shapes NA leave blank Standard Shape S/S	80+	leave blank
Mount Type Direct Screw A Adhesive D Double Sided Tape- Voltage 12VDC leave blank 24VDC 24 Dimming/Control 0-10V leave blank Phase/TRIAC TRIAC DMX DMX Emergency None leave blank EM Back Up EM* 4ft min for EM Run Type Single leave blank C/R (Strip and Profile Separate NA leave blank Shapes NA leave blank Standard Shape S/S	90+	90
Direct Screw A Adhesive D Double Sided Tape- Voltage 12VDC	95+	95
Adhesive D Double Sided Tapet Voltage 12VDC leave blank 24VDC 24 Dimming/Control 0-10V leave blank Phase/TRIAC TRIAC DMX DMX Emergency None leave blank EM Back Up EM* 4ft min for EM Run Type Single leave blank C/R (Strip and Profile Separate NA leave blank Shapes NA leave blank Standard Shape S/S	Mount Type	
Double Sided Tape- Voltage 12VDC	Direct Screw	Α
Voltage 12VDC leave blank 24VDC 24 Dimming/Control 0-10V leave blank Phase/TRIAC TRIAC DMX DMX Emergency None leave blank EM Back Up EM* 4ft min for EM Run Type Single leave blank C/R (Strip and Profile Separate SPS NA leave blank Standard Shape S/S	Adhesive	D
12VDC leave blank 24VDC 24 Dimming/Control 0-10V leave blank Phase/TRIAC TRIAC DMX DMX Emergency None leave blank EM Back Up EM* 4ft min for EM Run Type Single leave blank C/R (Strip and Profile Separate NA leave blank Shapes NA leave blank Standard Shape S/S	Double Sided Tape-	E
24VDC Dimming/Control 0-10V	Voltage	
Dimming/Control 0-10V	12VDC	leave blank
O-10V leave blank Phase/TRIAC TRIAC DMX DMX Emergency None leave blank EM Back Up EM* 4ft min for EM Run Type Single leave blank C/R (Strip and Profile Separate NA leave blank Shapes NA leave blank Standard Shape S/S	24VDC	24
Phase/TRIAC DMX DMX Emergency None leave blank EM Back Up Run Type Single leave blank C/R (Strip and Profile Separate NA leave blank Shapes NA leave blank Standard Shape S/S	Dimming/Control	
DMX Emergency None leave blank EM Back Up EM* 4ft min for EM Run Type Single leave blank C/R (Strip and Profile Separate NA leave blank Shapes NA leave blank Standard Shape S/S	0-10V	leave blank
Emergency None leave blank EM Back Up EM* 4ft min for EM Run Type Single leave blank C/R (Strip and Profile Separate NA leave blank Shapes NA leave blank Standard Shape S/S	Phase/TRIAC	TRIAC
None leave blank EM Back Up EM* 4ft min for EM Run Type Single leave blank C/R (Strip and Profile Separate NA leave blank Shapes NA leave blank Standard Shape S/S	DMX	DMX
EM Back Up Run Type Single C/R (Strip and Profile Separate NA leave blank Shapes NA leave blank Standard Shape EM* 4ft min for EM EM* 4ft min for EM leave blank SPS leave blank Standard Shape S/S	Emergency	
Run Type Single leave blank C/R (Strip and Profile Separate NA leave blank Shapes NA leave blank Standard Shape S/S		
Single leave blank C/R (Strip and Profile Separate NA leave blank Shapes NA leave blank Standard Shape S/S	EM Back Up	EM* 4ft min for EM
C/R (Strip and Profile Separate SPS NA leave blank Shapes NA leave blank Standard Shape S/S		
NA leave blank Shapes NA leave blank Standard Shape S/S		
NA leave blank Shapes NA leave blank Standard Shape S/S		SPS
Shapes NA leave blank Standard Shape S/S	Profile Separate	
NA leave blank Standard Shape S/S	NA	leave blank
NA leave blank Standard Shape S/S	Shapes	
		leave blank
Custom Shape C/S	Standard Shape	S/S
	Custom Shape	C/S





Non-Dimmable Adaptor	24V 36W	24V36WAPT	
	24V 60W	24V60WAPT	
Non-Dimmable Hardwire	24V 36W	24V36WHOD	
	24V 96W	24V4ALP13	
Phase Dimmable	24V 30W	MUD24V30W	
	24V 60W	MUD24V60W	
	24V 96W	MUD24V96W	
	24V 192W (2 x 96W)	MUD24V192W	
	24V 288W (3 x 96W)	MUD24V288W	
0-10V/Triac Dimmable (All-in-One)	24V 60W	M01024V60W	
	24V 96W	M01024V96W	
	24V 192W (2 x 96W)	M01024V192W	
	24V 288W (3 x 96W)	M01024V288W	
	24V 384W (4 x 96W)	M01024V384W	
Non-Dimmable Hardwire for RF/D	MX 24V 96W MeanWell	MWHLG100H24A	
	24V 150W* MeanWell	MWHLG150H24A	
RF Receiver and Remotes	RF Receiver (12-24V Input)	BG1009FA	
	Power Repeater (12-24V Input)	BG3002	
DMX Receivers	DMX Receiver (12-24V Input)	BG2108FA-4CH	
	DMX Receiver (12-24V Input) w/ XLR and RJ45 Connectors	BG2108A-M5-5	
All-In-One Built in Power Supply Receive	vers RF Receiver (100-277VAC Input) 96W	BG1009FA-96CVF-24	
	DMX Receiver (100-277VAC Input) 96W	BG2108-96CVF-24	
DMX Controllers	Single Zone RGB/RGBW Touch Panel	BG2812B	
	3-Zone RGB/RGBW Touch Panel	BG2812-3(W)	
	Programmable Single Zone Nicolaudie Stick GU2	STICKGU2	
	Programmable Single Zone Nicolaudie Stick CW4	STICKCW4	
	Programmable 10 Zone Nicolaudie Stick DE3	STICKDE3	







Project Name		

Ord	ering Form											(C)
QTY	LEDBARIIO3	Output	Size	Color	CRI	Mount Type	Voltage	Dimming/Control	Emergency	Run Type	Shapes	Project Fixture Type
	LEDBARIIO3	50	90	ww	90	А						ST-5
	LEDBARIIO3											
	LEDBARIIO3											
	LEDBARIIO3											
	LEDBARIIO3											
	LEDBARIIO3											
	LEDBARIIO3											
	LEDBARIIO3											
	LEDBARIIO3											
	LEDBARIIO3											
	LEDBARIIO3											
	LEDBARIIO3											
	LEDBARIIO3											
	LEDBARIIO3											
	LEDBARIIO3											
	LEDBARIIO3											
	LEDBARIIO3											
	LEDBARIIO3											
	LEDBARIIO3											
	LEDBARIIO3											
	LEDBARIIO3											
	LEDBARIIO3											
	LEDBARIIO3											
	LEDBARIIO3											
	LEDBARIIO3											
	LEDBARIIO3											

Custom Configuration Notes	



