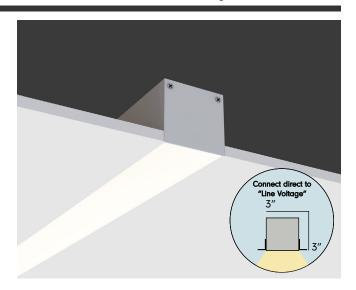




Linear LED Fixture Spec Sheet



Our LVLBY33T is a 3 inch wide recessed trim-less ("plaster-in") architectural linear flush mount light fixture. It features an integrated plaster bead which allows one to sand and finish ("mud up") right to the diffuser, revealing a clean, and seamless 3 inch wide line of lighting with no visible trim or flange. Our LVLBY33T features an integrated power supply allowing one to connect the fixture directly to the "line voltage" source of the home or building (120-277 or 347VAC Input).

Our **LVLBY33T** delivers high output lighting making it suitable as the general source of lighting for homes, schools, offices, or retail spaces. It is sold in standard lengths ranging from **2ft to 8ft**, but can be customized or linked together for seam-less continuous runs of flush mounted 3 inch wide lighting.(Contact-Us for Custom Sizes, Colors, or Shapes (MOQ may apply).


Features

- 120VDC 277VDC or 347VAC Input.
- No Visible Flange when Finished.
- 0-10V **Dimmable** (with Dimmable Driver).
- 80+ CRI Standard, 90+ available.
- High Quality Look and Build.
- Made in the USA Quick Ship!
- UL-Listed.

Typical Lumen Table							
Product Size	SO	НО					
2ft	1,281 LM / 19W	1,831LM / 25W					
4ft	2,455 LM / 36W	3,509 LM / 48W					
6ft 3,630 LM / 53W 5,188 LM / 71W							
8ft 4,804 LM / 70W 6,866 LM / 93W							
*Based on standard sizes with 4000K Color Temperature							

Specifications	*[XX] denotes color temperature
Part#	LVLBY33T-XX-YY-ZZ
Sizes	2ft, 4ft, 6ft, 8ft, Custom
Input Voltage	120-277 VAC, or 347 VAC
Light Output	SO: 641 Lumens/ft HO: 916 Lumens/ft
Efficiency	70 Lumens/Watt, 74 Lumens/Watt
Color Rendering	>80 CRI, >90 CRI
Environment	Dry or Damp Location
Warranty	5-Year
Lifetime	70,000+Hours
Listings	UL-Listed
Dimming	0-10V Dimmable, Phase/TRIAC
Light Distribution	Down Light

Available C	olors	
2300K	2700K	3000К
Amber White	Incandescent White	Warm White
4000K	5000K	CCT 2700K - 5000K
Natural White	Bright White	Tunable White
RGB + 270	00K RGB + 5000K	
Color Changing Warm White	+ Color Changing + Bright White	
*Custom Available Up	oon Request	



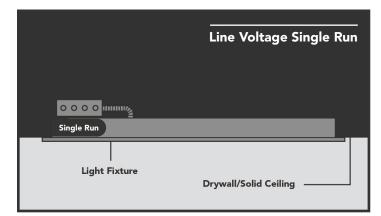


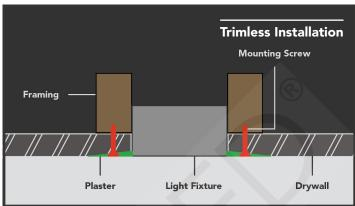


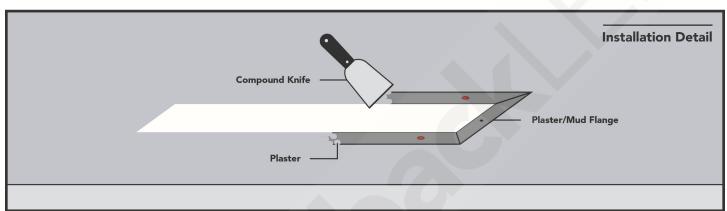




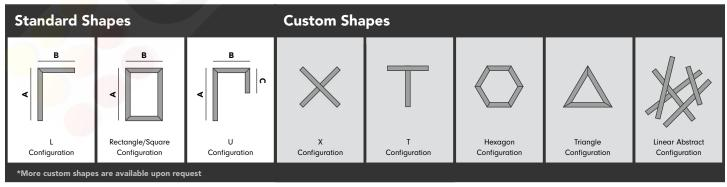















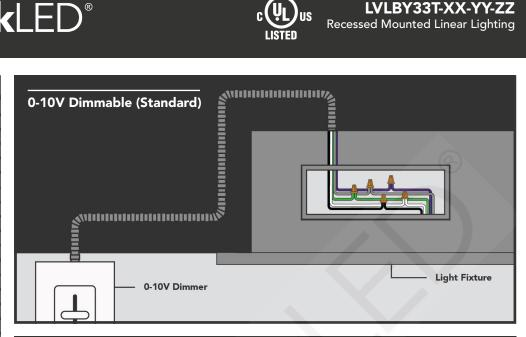


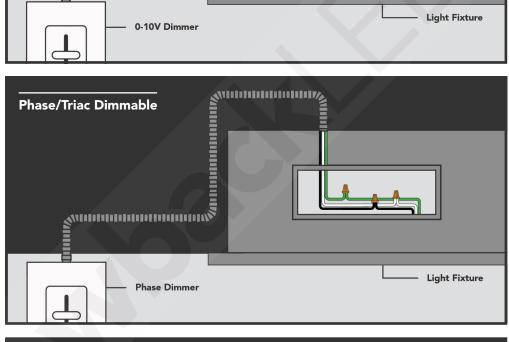


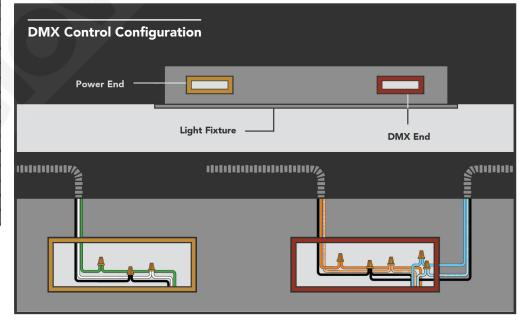




Master Produc	t Code Builder
Prefix	LVLB
Profile	Y33T
Output	
641 Lumens/ft	SO
916 Lumens/ft	НО
Size	
2ft	24
4ft	46
6ft	68
8ft	90
Custom	enter in inches
Continous	CR
Custom Shape	CS
Color	
2300K	AW
2700K	IW
3000K	ww
4000K	NW
5000K	BW
Custom	enter CCT value
RGB+5000K	RGBW
RGB+2700K	RGBWW
Tunable White	ССТ
CRI	
80+	80
90+	90
95+	leave blank
Mount Type	
Direct Screw	Α
Voltage	
120-277VAC	leave blank
347VAC	347
Dimming/Control	
0-10V	leave blank
Phase/TRIAC	TRIAC
DMX	DMX
Emergency	
None	leave blank
EM Back Up	EM* 4ft min for EM
Run Type	
Single	leave blank
C/R Powered End	CRP
C/R Middle	CRM
C/R End Piece	CRE
NA	leave blank
Shapes	
NA	leave blank



















Project Name		

Ord	ering Form											&
QTY	LVLBY33T	Output	Size	Color	CRI	Mount Type	Voltage	Dimming/Control	Emergency	Run Type	Shapes	Project Fixture Type
	LVLBY33T	50	90	ww	90	А						ST-5
	LVLBY33T											
	LVLBY33T											
	LVLBY33T											
	LVLBY33T											
	LVLBY33T											
	LVLBY33T											
	LVLBY33T											
	LVLBY33T											
	LVLBY33T											
	LVLBY33T											
	LVLBY33T											
	LVLBY33T											
	LVLBY33T											
	LVLBY33T											
	LVLBY33T											
	LVLBY33T											
	LVLBY33T											
	LVLBY33T											
	LVLBY33T											
	LVLBY33T											
	LVLBY33T											
	LVLBY33T											
	LVLBY33T											
	LVLBY33T											
	LVLBY33T											

Custom Configuration Notes	



